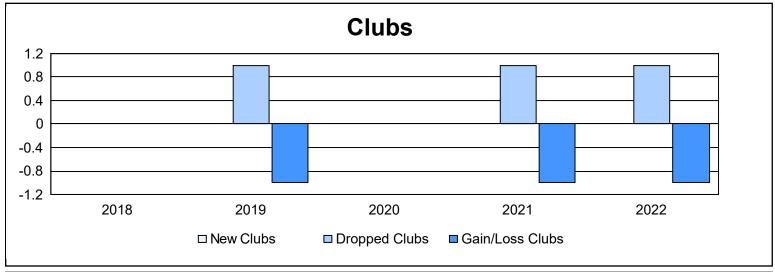
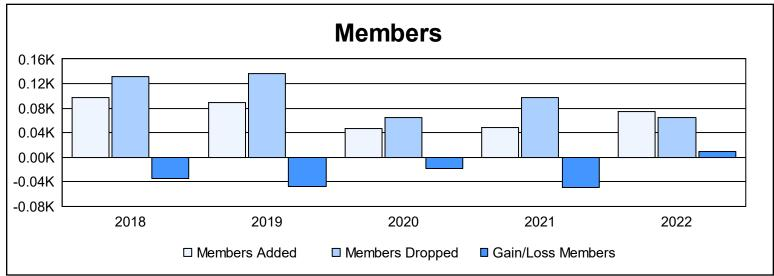
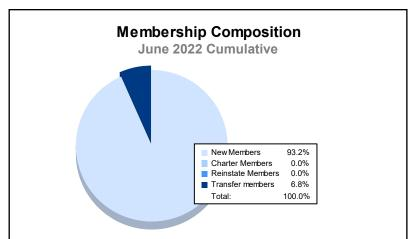
District 14 B

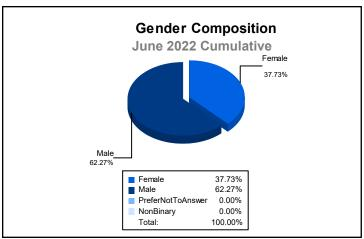
As of June 2022 Cumulative

Year	New Clubs	Dropped Clubs	Gain/ Loss Clubs	New Members	Charter Members	Reinstate Members	Transfer Members	Total Member Added	Total Members Dropped	Gain/ Loss Members
2017-2018	0	0	0	87	1	5	4	97	131	-34
2018-2019	0	1	-1	81	0	2	6	89	136	-47
2019-2020	0	0	0	37	0	5	5	47	65	-18
2020-2021	0	1	-1	42	1	5	1	49	98	-49
2021-2022	0	1	-1	69	0	0	5	74	65	9
Average	0	1	-1	63	0	3	4	71	99	-28









MBR0065 Page 2 of 2 6/8/2023 7:56:26AM